SOUTH LOUISIANA COMMUNITY COLLEGE



COLLEGE PROFILE

We have more than

50+ PROGRAMS

to choose from (credit and non-credit).

CAMPUSES
- IN 8 PARISHES -

Study close to where you live and work.



23:1 RATIO (per IPEDS report)





100% ONLINE PROGRAMS

Associate of General Studies Louisiana Transfer — A.A. & A.S. General Business A.S. Business Administration A.A.S. Criminal Justice A.S.

AVERAGE AGE
(FOR-CREDIT DEGREE-SEEKING FALL 2021)

24.5 YEARS OLD

STUDENT HEADCOUNT, 2021-22

for-credit 7,653

NON-CREDIT 2,610

ADULT EDUCATION 849

PERCENT OF

1ST

GENERATION COLLEGE STUDENTS

73%

TRANSFER VS. TECHNICAL ENROLLMENT (FOR-CREDIT, DEGREE-SEEKING FALL 2022)

61% TRANSFER PROGRAMS

39%
TECHNICAL
PROGRAMS

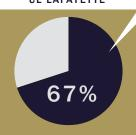
CREDIT

NON-CREDIT

ADULT BASIC ED

DUAL ENROLLMENT

TRANSFERS TO UL LAFAYETTE



UNIVERSITIES SLCC STUDENTS ATTEND

Louisiana State University Alexandria Louisiana State University Baton Rouge McNeese State University Nicholls State University

Northwestern State University
Southern University Baton Rouge

University of Louisiana at Lafayette University of Louisiana at Monroe

FINANCIAL PROFILE

FINANCIAL AID DOLLARS DISTRIBUTED 2021-22 ACADEMIC YEAR

TOTALING \$45,052,190

TUITION & FEES (FULL-TIME, 12 HOURS)

\$2,103

Parish Profile

IBERIA PARISH

22.5%


POVERTY RATE

LA: 18.8%, US: 12.6% US Census Bureau 2021 82.5% HIGH SCHOOL **GRADUATION RATE**

LA: 83.5%. US: 87.7% Louisiana Department of Education 2021

\$52,278 MEDIAN HOUSEHOLD INCOME

LA: \$53,571, US: \$69,021 | US Census Bureau 2021



17.4% 9,120 ADULTS


ADULTS 18+ LACKING HIGH SCHOOL DIPLOMA

LA: 14%, US: 11.2% US Census Bureau 2021

37.8% 7,710 ADULTS

WORKING INDIVIDUALS 55 & OLDER

LA: 36.7%, US: 39.8% US Census Bureau 2021



STATE GROWTH FOR EMPLOYMENT

BY 2033

Lightcast 2023





53.6%

CAREERS IN LOUISIANA REQUIRING AN ASSOCIATES DEGREE BY 2033

Lightcast 2023

ADULTS 25+ LACKING BACHELOR'S DEGREE

86% OR 39,548 ADULTS

LA: 74%, US: 66% | US Census Bureau 2021

PARISH COLLEGE ENROLLMENT RATE

LA: 23.9%, US: 27.1% | US Census Bureau 2021

UNEMPLOYMENT **RATE (DEC 2022)**

LA: 3.3%, US: 3.3% | Lightcast 2022